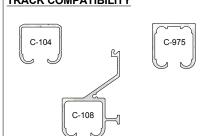
## C-101HD IN-TRACK DOOR STOP

**INSTRUCTION SHEET** 



C-101HD IN-TRACK DOOR STOP C/W BUMPER, SET SCREWS & NUTS.



C-101HD IN-TRACK DOOR STOP IS USED TO STOP THE HANGER INSIDE THE TRACK THUS STOPPING THE DOOR FROM STRIKING THE JAMB OR TO RESTRICT THE DISTANCE THE DOOR WILL TRAVEL. COMPLETELY CONCEALED IN-TRACK STOP WITH SET SCREWS FOR SECURING. IDEAL FOR C-108 TRACK SYSTEMS WHEN FASCIA IS NOT BEING USED.

#### INSTRUCTIONS:

STEP 1

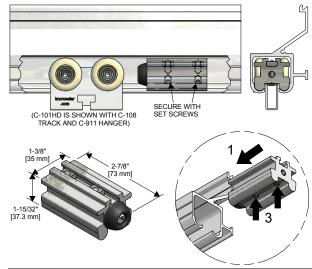
C-100HD DOOR STOP MUST BE INSTALLED FROM EITHER END OF THE TRACK. THEREFORE IF ENDS ARE NOT ACCESSIBLE, SLIDE STOP INTO TRACK BEFORE SECURING TRACK TO HEADER.

STEP 2

PLACE THE DOOR IN THE CLOSED POSITION, OR THE REQUIRED STOPPING LOCATION. MARK INSIDE TOP FACE OF TRACK IN LINE WITH THE EDGE OF HANGER OR WHEELS (WHICH EVER COMES FIRST.)

STEP 3

PLACE C-101HD DOOR STOP AT REQUIRED LOCATION AND SECURE TO TRACK WITH SET SCREWS PROVIDED IN THE STOP USING A 1/8" ALLEN KEY.





WEBSITE: www.kncrowder.com E-MAIL: customerservice@kncrowder.com

### K.N. CROWDER MFG. INC.

1220 BURLOAK DRIVE BURLINGTON, ONTARIO, CANADA, L7L 6B3 TELEPHONE: 905-315-9788 FAX: 905-315-8090 TOLL FREE FAX: 1-800-567-0123

K.N. CROWDER INC. 210 EIGHTH STREET SOUTH LEWISTON NEW YORK ILS A 14092 TELEPHONE: 1-716-754-8247 TOLL FREE FAX: 1-800-567-0123

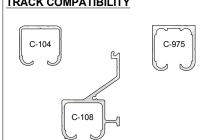
### C-101HD IN-TRACK DOOR STOP

**INSTRUCTION SHEET** 





C-101HD IN-TRACK DOOR STOP C/W BUMPER, SET **SCREWS & NUTS** 



C-101HD IN-TRACK DOOR STOP IS USED TO STOP THE HANGER INSIDE THE TRACK THUS STOPPING THE DOOR FROM STRIKING THE JAMB OR TO RESTRICT THE DISTANCE THE DOOR WILL TRAVEL. COMPLETELY CONCEALED IN-TRACK STOP WITH SET SCREWS FOR SECURING. IDEAL FOR C-108 TRACK SYSTEMS WHEN FASCIA IS NOT BEING USED.

#### INSTRUCTIONS:

STEP 1

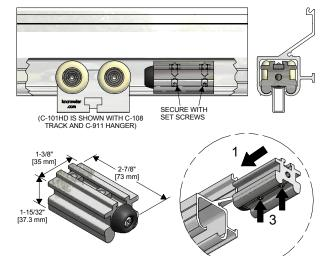
C-100HD DOOR STOP MUST BE INSTALLED FROM EITHER END OF THE TRACK. THEREFORE IF ENDS ARE NOT ACCESSIBLE, SLIDE STOP INTO TRACK BEFORE SECURING TRACK TO HEADER.

STEP 2

PLACE THE DOOR IN THE CLOSED POSITION, OR THE REQUIRED STOPPING LOCATION. MARK INSIDE TOP FACE OF TRACK IN LINE WITH THE EDGE OF HANGER OR WHEELS (WHICH EVER COMES FIRST.)

STEP 3

PLACE C-101HD DOOR STOP AT REQUIRED LOCATION AND SECURE TO TRACK WITH SET SCREWS PROVIDED IN THE STOP USING A 1/8" ALLEN KEY.





WEBSITE: www.kncrowder.com E-MAIL: customerservice@kncrowder.com

### K.N. CROWDER MFG. INC.

1220 BURLOAK DRIVE BURLINGTON, ONTARIO, CANADA, L7L 6B3 TELEPHONE: 905-315-9788 FAX: 905-315-8090 TOLL FREE FAX: 1-800-567-0123

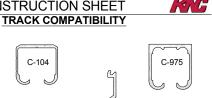
K.N. CROWDER INC.

210 EIGHTH STREET SOUTH LEWISTON NEW YORK ILS A 14092 TELEPHONE: 1-716-754-8247 TOLL FREE FAX: 1-800-567-0123

# C-101HD IN-TRACK DOOR STOP

C-104

**INSTRUCTION SHEET** 



C-101HD IN-TRACK DOOR STOP C/W BUMPER, SET SCREWS & NUTS.

**PARTS LIST** 



C-101HD IN-TRACK DOOR STOP IS USED TO STOP THE HANGER INSIDE THE TRACK THUS STOPPING THE DOOR FROM STRIKING THE JAMB OR TO RESTRICT THE DISTANCE THE DOOR WILL TRAVEL. COMPLETELY CONCEALED IN-TRACK STOP WITH SET SCREWS FOR SECURING. IDEAL FOR C-108 TRACK SYSTEMS WHEN FASCIA IS NOT BEING USED.

#### INSTRUCTIONS:

STEP 1

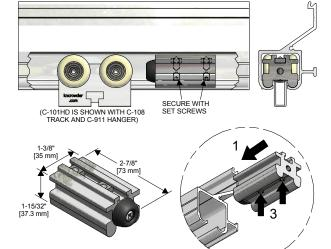
C-100HD DOOR STOP MUST BE INSTALLED FROM EITHER END OF THE TRACK. THEREFORE IF ENDS ARE NOT ACCESSIBLE, SLIDE STOP INTO TRACK BEFORE SECURING TRACK TO HEADER.

STEP 2

PLACE THE DOOR IN THE CLOSED POSITION, OR THE REQUIRED STOPPING LOCATION. MARK INSIDE TOP FACE OF TRACK IN LINE WITH THE EDGE OF HANGER OR WHEELS (WHICH EVER COMES FIRST.)

STEP 3

PLACE C-101HD DOOR STOP AT REQUIRED LOCATION AND SECURE TO TRACK WITH SET SCREWS PROVIDED IN THE STOP USING A 1/8" ALLEN KEY.





WEBSITE: www.kncrowder.com E-MAIL: customerservice@kncrowder.com

K.N. CROWDER MFG. INC. 1220 BURLOAK DRIVE BURLINGTON, ONTARIO, CANADA, L7L 6B3

FAX: 905-315-8090 TOLL FREE FAX: 1-800-567-0123

TELEPHONE: 905-315-9788 K.N. CROWDER INC.

210 EIGHTH STREET SOUTH I FWISTON NEW YORK II S A 14092 TOLL FREE FAX: 1-800-567-0123