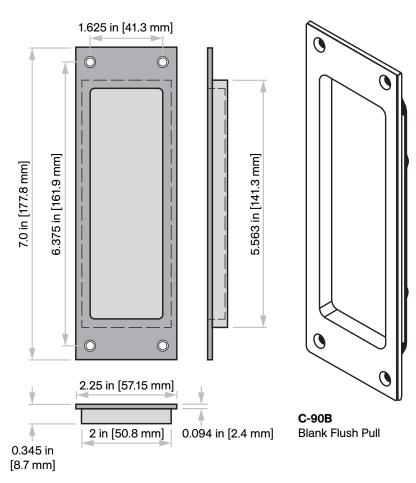
C-90 Series Flush Pull Options Product Detail

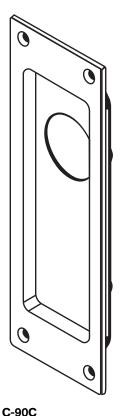
Specifications:

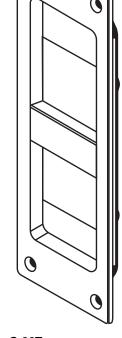
Material: Solid brass or bronze

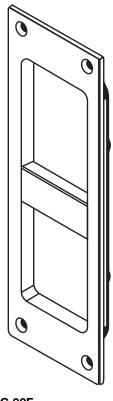
Finish: As required


Not to scale











Cylinder Hole Flush Pull

C-90T Thumb Slide Flush Pull

C-90E Flip Cover Emergency Access Flush Pull

C-900I Occupancy Indicator **Emergency Coin Turn** Flush Pull

For C-90B Blank Flush Pull single use, door prep should be as follows:

2.031 in wide x 5.594 in high x 0.375 in deep with corners at 0.25 in radius [51.6 mm wide x 142.1 mm high x 9.5 mm deep with corners at 6.4 mm radius]

Door prep details

Review specific lock/pull set templates for details.

