# CFT-202-214-BP





### **FEATURES**

- 600 lbs. [272 kg] weight capacity
- Delrin wheels and precision ball bearings provide smooth and quiet door operation
- Adjustable in-track stops
- Cycle tested for up to 150,000 cycles without fail
- ADA Compliant (Barrier-free) design
- Also available in stainless steel (CFT-202-214-SS)
- For 2 1/4 in [57.2 mm] 2 1/2 in [63.5 mm] thick door

## **COMPLETE 1 DOOR KIT BREAKDOWN**



#### 1 - CFT-200-BP Flat Track

x length based on kit size (e.g. 72 in [1829 mm] kit for 36 in [914 mm] wide door)



#### **CFT-222-WB-BP Wall Mount Brackets**

quantity dependent on track length complete with 5/16-18 flat head socket lag screws and expansion shields



#### **CFT-202-214-BP Strap Mount Hangers**

complete with anti-lift and custom mounting screws

- 2 hangers for doors up to 300 lbs. [136 kg]
- 3 hangers for doors up to 450 lbs. [204 kg]
- 4 hangers for doors up to 600 lbs. [272 kg]



#### 2 - CFT-220-BP Shock Absorbing Stops

clamp around flat track



#### 1 - C-914 Aluminum Guide Channel

x length based on kit size (e.g. 36 in [914 mm] guide channel for 72 in [1829 mm] kit)

#### 1 - C-913 Floor Guide

complete with screws

### **OPTIONAL**

**Door Locks & Pulls** 





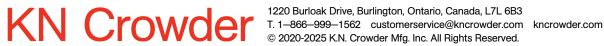
#### Notes:

Door thickness

Baseboard/trim thickness, if applicable

Customer Name	Job No./Name	Date	Provided By

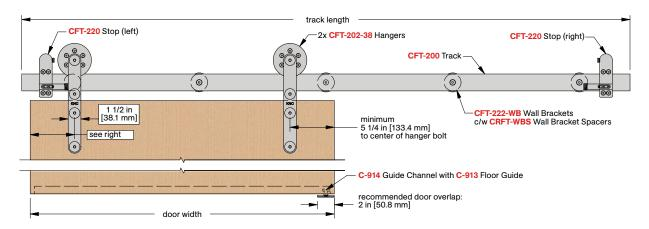
**Notes** 



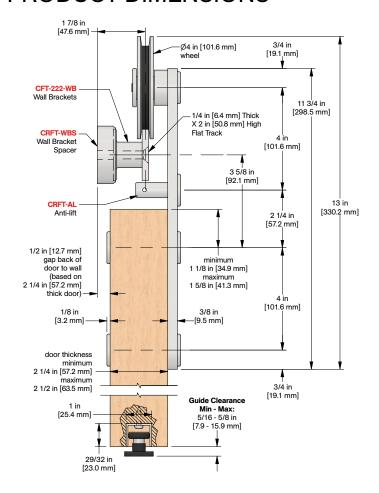
# CFT-202-214-BP



## **COMPLETE ELEVATION VIEW**



## PRODUCT DIMENSIONS



Installation Instructions



**Provided By Customer Name** Job No./Name **Date** 

**Notes** 

