CRT-53-38-BP





FEATURES

- 175 lbs. [79 kg] weight capacity
- Delrin wheels and precision ball bearings provide smooth and quiet door operation
- Cycle tested for up to 150,000 cycles without fail
- ADA Compliant (Barrier-free) design
- Also available in stainless steel (CRT-53-38-SS)
- For 3/8 in [10 mm] thick glass door

COMPLETE 1 DOOR KIT BREAKDOWN



1 - CRT-50-BP Round Track x length based on kit size (e.g. 72 in [1829 mm] kit for 36 in [914 mm] wide door)

CRT-11-WB-BP Wall Mount Brackets quantity dependent on track length complete with 5/16-18 flat head socket lag screws and expansion shields



2 - CRT-53-38-BP Strap Mount Hangers complete with anti-lift and custom mounting screws



- 2 CRT-50-BP Shock Absorbing Stops clamp around flat track
- 1 CGGS-038-BP Stationary Glass Guide complete with screws



Door Locks & Pulls



Notes:

Door thickness

Baseboard/trim thickness, if applicable

Customer Name

Job No./Name

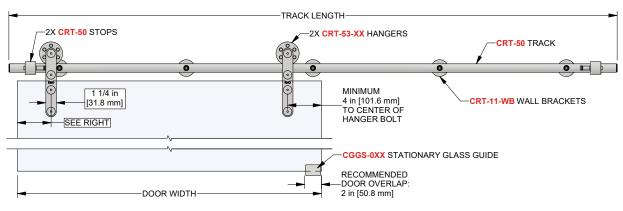
Date

Provided By

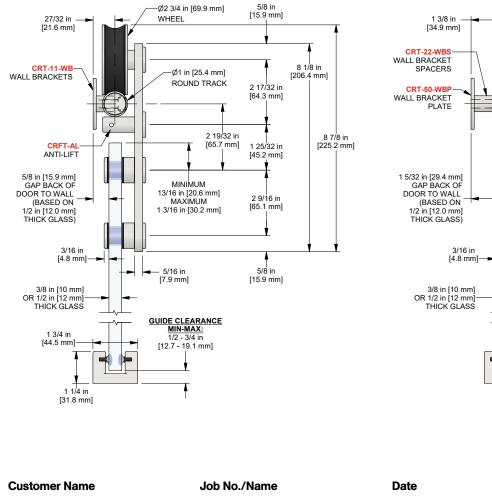
Notes

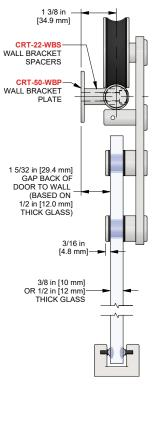
CRT-53-38-BP

COMPLETE ELEVATION VIEW



PRODUCT DIMENSIONS





Installation Instructions



KNC

Provided By

Notes

KN Crowder

1220 Burloak Drive, Burlington, Ontario, Canada, L7L 6B3 T. 1-866-999-1562 customerservice@kncrowder.com kncrowder.com © 2020-2023 K.N. Crowder Mfg. Inc. All Rights Reserved.