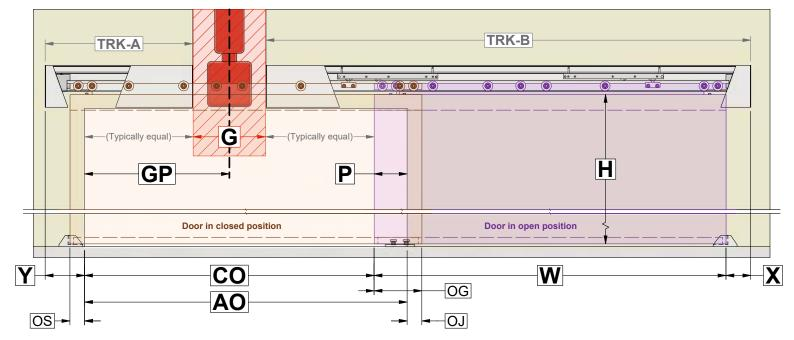
Crowder Cantilever

Application Form

Job		
Company		
Address		
Name	Phone	
Fmail		

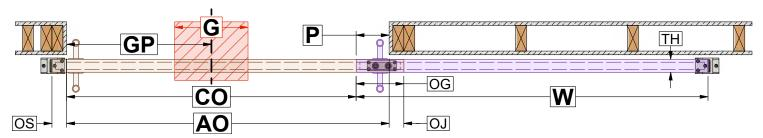
Elevation View

Note: Details are shown as Right-hand Outside [RHO] opening format



Plan View

Note: Details are shown as Right-hand Outside [RHO] opening format



Door Details

Door width [W]

Recommended to be at least 4 in [101.6 mm] wider than finished actual opening [AO] to overlap walls by 2 in [50.8 mm] on each side. Door must be minimum three times (3x) gap [G] dimension + 2 in [50.8 mm].

Door height [H]

Door thickness [TH] Minimum: 1 3/4 in [45 mm]

lbs **Door weight** Maximum: 300 lbs [136 kg]

Track System

How will the track be mounted?

Wall (Barn/Side) Mount **Top Mount**

If side mount, select fascia style:

Square Fascia Sloped Fascia

Catch 'N' Close?

Catch 'N' Close No Catch 'N' Close

Overlaps

With door in closed position

Door overlap at strike side of opening [OS] Recommended minimum 2 in [50.8 mm].

Door overlap at jamb side of opening [OJ] Recommended minimum 2 in [50.8 mm].

Door overlap on guide system [OG]

Minimum 4 in [101.6 mm]. Door protrusion [P] dimension + door overlap at jamb side [OJ] dimension.

Additional Notes

Opening Details

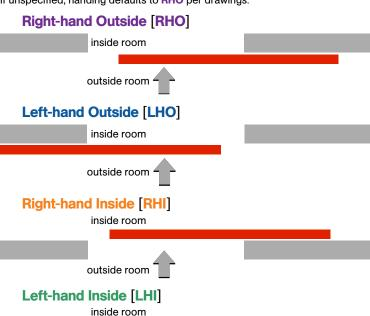
Number of openings

Submit a separate application form for each unique Opening ID. An Opening ID is considered unique if handing, clear opening dimensions, or door sizes differ within the project

Door handing

kg

If unspecified, handing defaults to RHO per drawings.



Clear opening [CO]

What is the clear opening width from leading edge of door to finished strike side?

outside room

Door protrusion [P]

Will the door fully clear the opening, or will a lockset or handle pull cause it to protrude? If protruding, a minimum of 4 1/2 in [114.3 mm] is recommended.

Actual opening [AO]

Clear opening [CO] dimension + door protrusion [P] dimension.

Maximum gap allowed is 16 in [406.4 mm].

Gap centerline position [GP]

Gap is located in center of clear opening [CO]. If not, dimension is taken from strike side of clear opening.

Are there any wall space restrictions?

No

Yes



1220 Burloak Drive, Burlington, Ontario, Canada, L7L 6B3 T. 1-866-999-1562 customerservice@kncrowder.com kncrowder.com © 2020-2025 K.N. Crowder Mfg. Inc. All Rights Reserved.

Please forward any elevation and plan view drawings you have available for this application.