TYPE CC-HD-2X6





FEATURES

- 300 lbs. [136 kg] weight capacity
- Effortless opening and closing of the door with the Catch 'N' Close Closing System (for doors wider than 30 in [762 mm])
- Easy Connect Hanger System for easy installation
- Nylon wheels and precision ball bearings provide smooth and quiet door operation
- Crowder Frame pocket door kit including header track, header brackets, steel uprights and foot brackets to build
- Cycle tested for up to 150,000 cycles without fail
- ADA Compliant (Barrier-free) design

COMPLETE 1 DOOR KIT BREAKDOWN



Each kit includes one CP-903-RS Header Track c/w Catch 'N' Close Slot x length based on kit size, two CP-HB2X6 Header Brackets, two CP-930 Drywall Support x length based on kit size, four (or up to ten) Steel Uprights x length based on kit size, two (or up to five) CP-2X6 Foot Brackets, one CC-998 HD Easy Connect Catch 'N' Close Hanger, one CP-998 HD Easy Connect Pocket Hanger, two CC-101HD Catch 'N' Close In-Track Stops, two Catch 'N' Close Closing Devices, one CP-008 Catch 'N' Close Crowder Frame Clip, one C-914 Guide Channel x length based on kit size, one CP-913-2 Pocket Guide and necessary fasteners.

CC-2 for doors up to 200 lbs. [91 kg]

CC-3 for doors up to 300 lbs. [136 kg]

Door Width

30 in [762 mm] to 36 in [914 mm] wide

Greater than 36 in [914 mm] to 48 in [1219 mm] wide

Greater than 48 in [1219 mm] wide to 72 in [1829 mm wide]

Door Height

80 in [2032 mm] to 84 in [2134 mm] or 2150 mm high

92 in [2337 mm] to 96 in [2438 mm] or 2455 mm high

116 in [2947 mm] to 120 in [3048 mm]

OPTIONAL

Door Locks & Pulls





Add-On Products

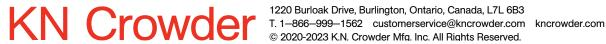


CPD-2X6-Joiner Kit

Use for applications where double bi-parting door openings are required. Two single Crowder Frame kits are required in order to use the joiner kit.

Customer Name Job No./Name **Date Provided By**

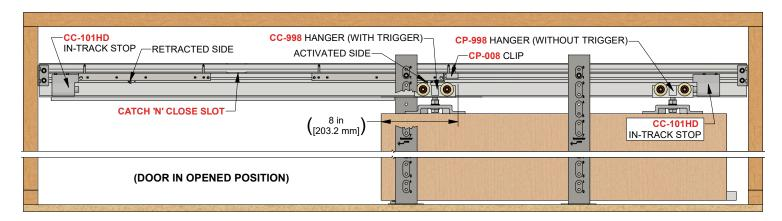
Notes

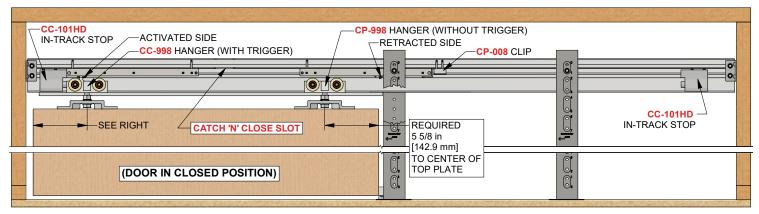


TYPE CC-HD-2X6



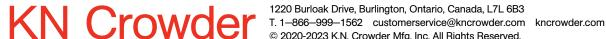
COMPLETE ELEVATION VIEW





Customer Name	Job No./Name	Date	Provided By

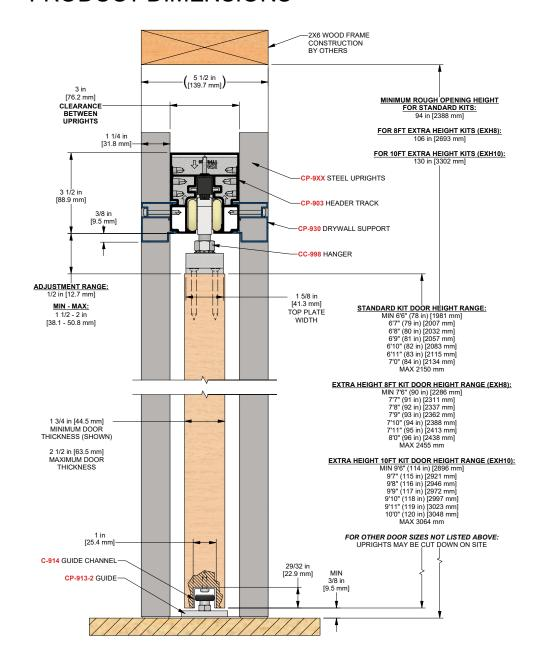
Notes



TYPE CC-HD-2X6



PRODUCT DIMENSIONS



Installation Instructions



Customer Name	Job No./Name	Date	Provided By

Notes

